


# MANUFACTURING COMPANY

### KITCHEN MATS • ENTRANCE MATS • ACCESSORIES



Quality and Integrity since 1930 • Catalog 76

### CATALOG 2022 CATEGORY INDEX

FOOD SERVICE	PAGE	COMMERCIAL	PAGE	INDUSTRIAL	PAGE
COOKLINE		<u>ENTRANCE</u>		ANTI-FATIGUE	
Red Cloud	37	Marquis	4	Pinnacle	22
Black Cloud	38	Park Place	5	Black Cloud Runner	23
VIP Deluxe Red	39	Camino Real	6/7	Walrus-Hide	24
VIP Guardian	41	Ultra Berber	6/7	Comfort Zone	25
		Cactus Patch	9	Cushion Comfort	26
<u>KITCHEN</u>		Digi Print	10	Tredlite	27
VIP Deluxe Black	39	Machine Washable	11	Cushion Diamond Dekplate	28
VIP Lite	39	Social Distance	12	Red Cloud	37
VIP Floormate	40	Cocoa Brush	13		
VIP Tuffdek	40	Tire-Tex	14	FLOOR PROTECTION	
VIP Duralok	42	Ridgescraper Logo	21	Pro-Tekt	29
VIP Topdek Sr	43	WALK-OFF/SCRAPER		Kleen-Rite	29
VIP Topdek Jr	43		11	Ezy Kleen	30
VIP Prima	44	Bubble-Eze	11	Corrugated Rubber	30
Honeycomb	44	Cocoa Brush	13 15	Corrugated Vinyl Diamond Plate Switchboard	30 31
Ni-Rib Revers-A-Mat	45 46	Needle-Rib Tuf-Plush	15	Diamond Plate Switchboard Diamond Plate	31
Slip-Guard	40	Chevron-Rib	16		51
Silp-Gualu	47	Catalina	10	<u>SPECIALTY</u>	
WALK-INS/RUNNERS		Waterwell Classic	17	Newport Unbacked	19
Ni-Rib	45	Waterwell Parquet	18	Aqua Safety Runner	19
Revers-A-Mat	46	Newport Backed	20	Duratred	28
Slip-Guard	47	Fingertop	21	Switchboard	32
		Ridgescraper	21	Tile Lock	33
BARS/SERVICE AREAS		- ·		Enviro-Gym	33
Ridgescraper	21	FLOOR PROTECTION		Tac-Mat	34
VIP Deluxe	39	Anchor-Runner	14	Sani-Mate	34
VIP Lite	39	Pro-Tekt	29	Dri-Dek	35
VIP Tuffdek	40	DECEDOON		Poly-Lok	36
VIP Topdek Sr	43	RESTROOM			
VIP Topdek Jr	43	Sani-Mate	34		
CUTTING BOARDS					
Plasti-Cut	40				
Rubber-Cut	48 48				
Rubbel-Cut	40				
ACCESSORIES					
Portamat Rack	47				
Flex-Tile	49				
Case Liner	49	RECYCLED		ACCESSORIES	
Hoses/Nozzles	50	Tire-Tex	14	Wonder-Grip	51
		Enviro-Gym	33	Stay-Put Backing	51
		Livilo-Gyili	CC	Hook & Loop	51
				Double Face Tane	51

Double Face Tape

51

### CATALOG 2022 TYPE / NUMBER INDEX

TYPE NO.	PRODUCT	PAGE	TYPE NO.	PRODUCT	PAGE
29	TIRE-TEX	14	1435	SLIP-GARD	47
29	RECESS FRAME	14	1437	CATALINA STANDARD	17
35	FINGER TOP	21	1438	TUF-PLUSH	16
43	CACTUS PATCH	9	1450	VINYL COIL LOGO MAT	19
46	DIGI-PRINT	10	1452	NEWPORT VINYL-COIL	19
110/220	CASE LINER	49	1462	CATALINA PREMIUM	17
200	DOUBLE FACE TAPE	51	1470	MACHINE WASHABLE	11
300/301	HOOK & LOOP TAPE	51	1485	NEEDLE-RIB	15
305	STAY-PUT BACKING	51	1487	CHEVRON-RIB	16
307	WONDER-GRIP	51	1611	PARK PLACE	5
402	SANI-MATE	34	1625	RIDGESCRAPER	21
501	RUBBER-CUT 1/2"	48	1631	NI-RIB	45
502	RUBBER-CUT 3/4"	48	1640	REVERS-A-MAT	46
503	RUBBER-CUT 1"	48	2200	BLACK CLOUD RUNNER	23
501P	PLASTI-CUT 1/2"	48	2200	BLACK CLOUD MATS	38
502P	PLASTI-CUT 3/4"	48	2300	WALRUS-HIDE	24
503P	PLASTI-CUT 1"	48	2500	COMFORT ZONE	25
800	COCOA BRUSH	13	2502	BUBBLE-EZE	11
1000	CORRUGATED RUBBER 1/8"	30	2520	VIP DELUXE	39
1001	PRO-TEKT	29	2521	VIP LITE	39
1008	KLEEN-RITE	29	2522	VIP TOPDEK SENIOR	43
1010	CORRUGATED VINYL	30	2523	VIP PRIMA	44
1011	EZY KLEEN VINYL	30	2530	VIP TOPDEK JUNIOR	43
1025	TREDLITE 3/8"	27	2535	HONEYCOMB	44
1026	TREDLITE 5/8"	27	2540	VIP GUARDIAN	41
1027	TREDLITE MATS 3/8"	27	2553	FLEX-TILE	49
1028	TREDLITE MATS 5/8"	27	2554	DRI-DEK	35
1031	DURATRED	28	2557	POLY-LOK	36
1035	ENVIRO-GYM	33	2560	TILE LOCK	33
1042	AQUA SAFETY	19	3520	VIP FLOORMATE	40
1050	ASTM CORRUG SWITCHBOARD	32	3525	VIP TUFFDEK	40
1051	DIAMOND PLATE	31	3548	ANCHOR-RUNNER	14
1052	SMOOTH TOP SWITCHBOARD	32	4420	VIP DURALOK	42
1053/1054	CUSHION DIAMOND DEKPLATE	28	5000	VIP RED CLOUD	37
1060	MIL DIAMOND SWITCHBOARD	31	5051	TAC-MAT	34
1075	CUSHION COMFORT	26	6477	PORTAMAT RACK	47
1082	PINNACLE	22	572-NOZ	NOZZLE/8155	50
1352	NEWPORT	20	724311	HOT WATER HOSE	50
1410	ULTRA-BERBER	6/7	724546	HOT WATER HOSE	50
1412	MARQUIS	4	724547	HOT WATER HOSE	50
1422	CAMINO REAL	6/7	MF-3B	ALUM FRAME 3/8"	14
1425	WATER WELL I CLASSIC	18	MF-4B	ALUM FRAME 1/2"	14
1426	WATER WELL II PARQUET	18		SOCIAL DISTANCE ADHESIVE MAT	12
1720		10	Contraction of the	APPLICATION FLOOR GUIDE	2/3
				AT LICATION LOOK GOIDE	215

### Location and recommendation floor plan choosing the best mat for the right application

Choosing the right mat for the right application will make the difference in Safety, Comfort, Drainage & Floor Protection

8 BAR

11 RESTROOMS 13 ACCESSORIES

6

WALK-IN COOLER & FREEZER

9 WAITSTATION

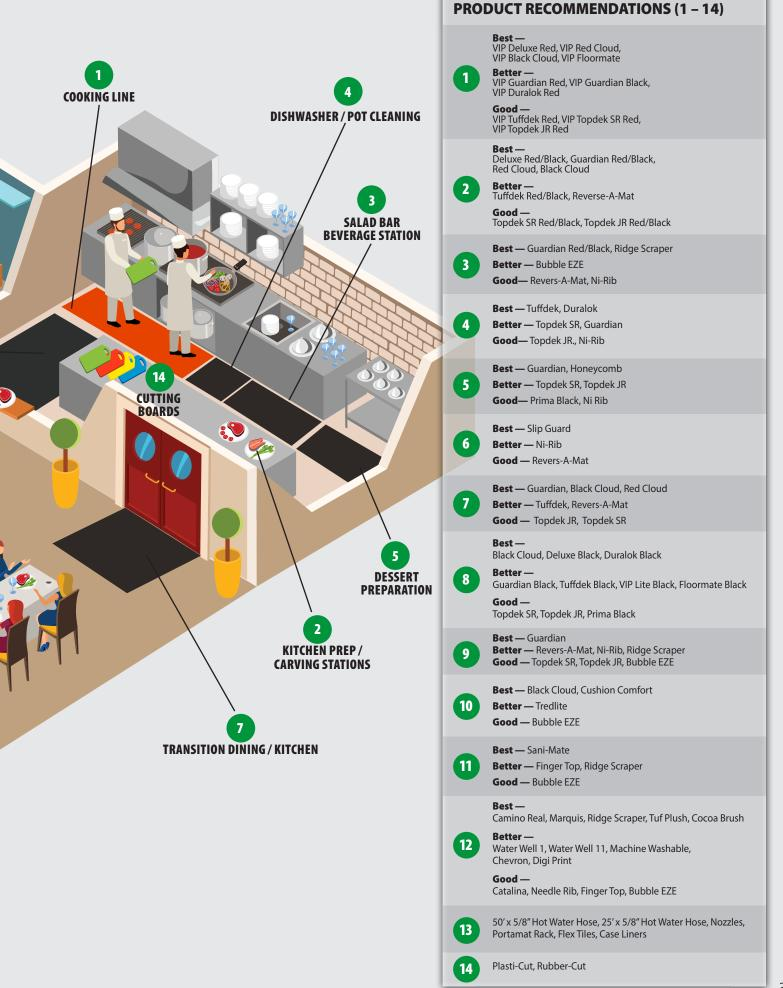
10 CASHIER

OUTDOOR

ENTRANCE

12

FOYER ENTRANCE





# 275 BATTERY

**1412 MARQUIS** commercial HIGH TRAFFIC carpet provides excellent service indoors. Our standard selection of colors have been specially designed to maximize hiding dirt, as well as enhancing aesthetics.

- Stay-Put Backing Helps Hold Carpet in Place
- Optional Heavy Duty Nosing available in Black and Brown
- Made to Order: Please Request Quote

- Traps Dirt and Moisture
- ♦ Tufted Cut Pile Nylon
- Unlimited Sizes Available
- 5 Year Warranty



\*Over 100 colors available. For Specifications please refer to page 8.

BEL-AIRE COLLECTION TYPE 1412 MARQUIS



Distinctively Elegant Incredibly Durable. LOBBIES FOYERS ENTRANCES CUSTOM SIZES LOGOS

Spirit
Celtic Gray
Basalt
X-Ray
Black Pearl
Blanched Almond
Marigold
Crandon
Rainforest
Chili Pepper
Sapphire



**1611 PARK PLACE** roll-up aluminum rail mat is highly fashionable and will aesthetically enhance any entrance or foyer.

- Available for Surface or Recessed Applications
- Thermoplastic Hinge Reduces Walking Noise
- Includes Aluminum Recess Frame for New Recessed Concrete Installations or Vinyl Frame for Surface Applications.
- Carpet or Vinyl Replaceable Strip Inserts
- Positive Anti-Slip Protection
- Effectively Traps Dirt
- Extremely Durable

#### 1611 PARK PLACE Aluminum Rail Roll-Up Entrance System. Approx. 3/8" thick

Size	Estimated Weight
Made to Order	3.5 lbs/sq ft

Some competitive brands are very similar to Park Place, and although replacement strips look alike, different brands are not interchangeable and may not fit. Please verify compatibility prior to ordering replacement parts.




### BEL-AIRE COLLECTION TYPE 1611 PARK PLACE

Textured	Vinyl Colors
Gray	
Black	ોનોનોનોન્ટોનોનોનોનોનોનોનો ોનોનોનોનોનોનોનોનોનોનોનો
Blue	*************
Beige	
Brown	-

LOBBIES FOYERS ENTRANCES CUSTOM SIZES

### Carpet Colors Charcoal Black Midnight Espresso Java Hunter Mauve Black Cherry



#### 1410 ULTRA-BERBER is a high performance commercial grade Berber, ideal for use where SPIKE RESISTANT floor covering is desired.

- Indoor/Outdoor Use
- Traps Dirt and Moisture
- Needlepunch Polypropylene
- Optional HD Edging (black or brown)
- UV Resistant
  - 3 Year Warranty

ft

#### 1410 ULTRA-BERBER - FLOOR COVERING: 1/2" thick ation at a d Wainht

Size	Estimated weight	Eage Finish
3′ x 5′	15 lbs	1-1/2" Optional Bevel (brown or black)
4' x 6'	24 lbs	1-1/2" Optional Bevel (brown or black)
Rolls		
79″ wide	1 lbs/sq ft	1-1/2" Optional Bevel (brown or black)
158" wide	1 lbs/sq ft	1-1/2" Optional Bevel (brown or black)



1422 CAMINO REAL commercial HIGH TRAFFIC carpet provides excellent service, both indoors or out. Hobnail design offers superior scraping to trap dirt and moisture. Available both plain or customized with LOGO.

Indoor/Outdoor Use

Needlepunch Polypropylene

- Traps Dirt and Moisture
- Optional HD Edging
- STAY-PUT backing helps hold carpet in place

- CUSTOM SIZES and LOGOS
- 3 Year Warranty
- UV Resistant

1422 (		
Size	Estimated Weight	Edge Finish
3′ x 5′	15 lbs	1-1/2" Optional Bevel (brown or black)
4' x 6'	24 lbs	1-1/2" Optional Bevel (brown or black)
Rolls		
79" wide	1 lbs/sq ft	1-1/2" Optional Bevel (brown or black)
158" wide	1 lbs/sq ft	1-1/2" Optional Bevel (brown or black)

1422 CAMINO REAL - FLOOR COVERING: 1/2" thick

### **BEL-AIRE COLLECTION TYPE 1410 ULTRA BERBER**

**Ultra Berber** is Ideal for **Covering Large** Spaces.

### **BEL-AIRE COLLECTION TYPE 1422 CAMINO REAL**



**Camino Real entrance** & logo mats are made with "stay-put" backing to help reduce movement.

LOBBIES **FOYERS ENTRANCES CUSTOM SIZES** LOGOS

6

### 1410 ULTRA BERBER

Ideal floor covering for large areas.

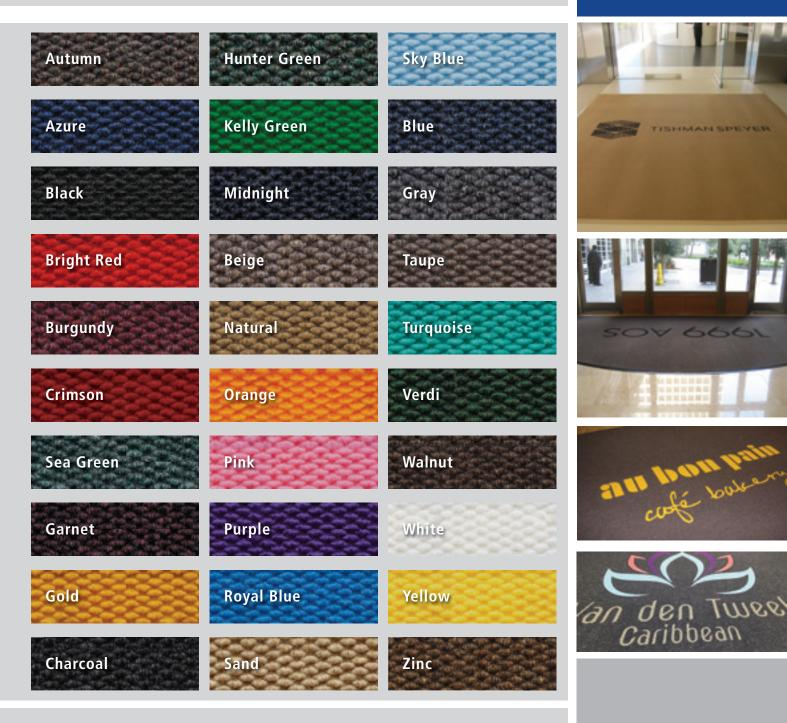
### **1422 CAMINO REAL BERBER**

Designed for use as an entrance mat, plain or with custom logo.

#### BERBER COLORS: ULTRA BERBER & CAMINO REAL

### BEL-AIRE COLLECTION BERBER

TYPE 1410 ULTRA BERBER TYPE 1422 CAMINO REAL



### BEL-AIRE COLLECTION: PRODUCT SPECIFICATIONS

#### "1412 MARQUIS"

Face Fiber	Dupont Antron Legacy Nylon/ 6.6 Tufted Pile
Texture	Tufted Cut Pile
Face Weight	42 oz/sq yd
Pile Height	0.292 in
Total Weight	80 oz/sq yd
Available Sizes	Unlimited
Overall Height	0.44 in
Secondary Back	PVC Coated Polyester Stay-Put Antiskid Grid
Primary Back	Woven Polypropylene
Edge Option	PVC Vinyl Bevel Edge 1"
Outdoor Use	Not Recommended
Scrape Action	Moderate
Surface Wear Warranty	5 Year
Anti Static	Yes
Flammability	Pill Test DOC-FF-I-70
Logos	Yes, Inlaid:
Field Colors	6 colors on page 4
Logo Colors	6 colors on page 4

#### "1410 ULTRA BERBER" 100% Solution Dyed UV Face Fiber Stable Polypropylene Texture Hobnail Pattern Face Weight 52 oz/sq yd **Pile Height** 0.375 in **Total Weight** 93 oz/sq yd Unlimited **Available Sizes Overall Height** 0.50 in Spike Resistant Yes. Golf Clubs/Pro Shops Natural/Synthetic **Primary Back** Composite Rubber **Edge Option** PVC Vinyl Bevel Edge 1" Yes. UV Resistant Outdoor Use Scrape Action Excellent Surface Wear 3 Year Warranty Anti Static No Flammability Pill Test DOC-FF-I-70 Logos Yes, Inlaid: **Field Colors** Colors on page 7 Logo Colors Colors on page 7

LEED v4 EQ Credit: Enhanced Indoor Air Quality Strategies – Entryway Systems

Have in place a permanent entryway system at least 10 feet (3 meters) long in the primary direction of travel to capture dirt and particulates entering the building at regularly used exterior entrances. 1-2 points

#### **APPLICABLE PRODUCTS**


CAMINO REAL MARQUIS PARK PLACE TIRE-TEX ULTRA BERBER

#### "1422 CAMINO REAL"

Face Fiber	100% Solution Dyed UV Stable Polypropylene
Texture	Non Woven Hobnail Needlepunch
Face Weight	52 oz/sq yd
Pile Height	0.50 in
Total Weight	103 oz/sq yd
Available Sizes	Unlimited
Overall Height	0.64 in
Secondary Back	PVC Coated Polyester Stay-Put Antiskid Grid
Primary Back	Natural/Synthetic Composite Rubber
Edge Option	PVC Vinyl Bevel Edge 1"
Outdoor Use	Yes
Scrape Action	Excellent
Surface Wear Warranty	3 Year
Anti Static	Yes
Flammability	Pill Test DOC-FF-I-70
Logos	Yes, Inlaid:
Field Colors	Colors on page 7
Logo Colors	Colors on page 7

"1611 PARK PLACE"		
Tread Rails	6063-T52 Aluminum	
Aluminum Finish	Mill or Anodized	
Rail Spacing	2" on center	
Rail Hinge	Polyprene Rubber	
Tread Inserts	Nylon Carpet or Diamond Peek Vinyl	
Total Weight	3.5 lbs/sq. ft.	
Load Weight	300 lbs/wheel rolling load	
Available Sizes	Unlimited – Large areas may require several sections	
Application	Surface or Recess	
Overall Height	3/8″	
Edge Option Recess	Stub/Vinyl filler	
Edge Option Surface	Vinyl (Black) or Aluminum: mill finish or anodized	
Logos	Not available	

Aquamarine - 130	西アイマ
Black - 108	
Burgundy - 390	
Chocolate - 384	
Dark Gold - 467	なわたん
Dark Gray - 115	ないのである
Emerald Green - 34	0
Forest - 399	
Gold - 468	かわいしい
Light Blue - 406	
Hot Pink - 452	
Moss Green - 435	and the second se
Navy - 421	
Orange - 127	Checks a
White - 419	
Purple - 428	
Red - 311	
Rose - 409	
Royal Blue - 107	1
Sandalwood - 473	
Silver - 450	10.000
Turquoise - 426	
Yellow - 128	



### **43 CACTUS PATCH** Computer Printed Logo Mat

Unique blend of nylon fibres provide superior scraping action against dirt and debris. High-quality dyes offer brilliant color fastness and image durability.

- Captures Dirt
- Maximum Durability
- Eye-Catching
- Vinyl Smooth Backed

CACTUS PATCH				
Size	Estimated Weight			
2′ x 3′	3 lbs			
3′ x 5′	8 lbs			
3′ x 10	15 lbs			
4' x 6'	12 lbs			

### CACTUS PATCH

TYPE 43 ECONOMICAL LOGO MAT

ENTRANCEWAYS HALLWAYS LOBBIES SERVICE COUNTERS

Anywhere you want your logo to be seen!

	Aquamarine - 130
	Black - 108
	Burgundy - 390
	Chocolate - 384
	Dark Gold - 467
	Dark Gray - 115
	Emerald Green - 340
	Forest - 399
1.4	Gold - 468
	Light Blue - 406
	Hot Pink - 452
	Moss Green - 435
	Navy - 421
	Orange - 127
	White - 419
	Purple - 428
	Red - 311

Rose - 409

Royal Blue - 107

Sandalwood - 473

Silver - 450

Turquoise - 426





### **46 DIGI-PRINT Computer Printed Logo Mat**

Create a totally personalized image of your business.

- Easy to Clean
- Vibrant Colors
- Rubber Cleated Backed
- Machine Washable
- Continuous Filament Nylon Yarn

	46 DIGI-PRINT: 7/16"	thick
Nominal Size	Approx. Actual Size	Estimated Weight
3' x 4'	(35″ x 47″)	7 lbs
3′ x 5′	(35″ x 59″)	9 lbs
3' x 10'	(35″ x 119″)	18 lbs
4' x 6'	(45″ x 69″)	15 lbs
4' x 8'	(45″ x 95″)	20 lbs

Other sizes available.

Note: This product is MADE TO ORDER and will require extended lead time.

Sizes are approximate, actual dimensions can vary.

Shrinkage of 3 to 5% or more is common. See more logo mats on pages 4, 6, 7, 9, 10, 12, 13, 19, 21.

## **DIGI-PRINT**

**TYPE 46** LOGO MAT

**Eye Catching** Appearance.

INDOOR **ENTRANCES** CORPORATE IMAGE CUSTOM LOGOS

High Performance and Durability.



### 2502 BUBBLE-EZE – Raised Bubble Safety Mat


- Durable Molded Rubber
- Slip Resistant Surface

- Light Anti-Fatigue Qualities
- Molded Bevel Edges

E-EZE. S/O LINCK
Estimated Weight
5 lbs
8 lbs
18 lbs
43 lbs
84 lbs

2EA2 DUDDLE EZE, 2/0" this

Note – Not suitable for use in greasy areas. \*Note – This mat is fused and will show a seam.



### 1470 MACHINE WASHABLE Cleated Rubber Backed Mat

- Fade Resistant
- Cleated Back Minimizes Movement
- Nitrile Rubber for Durability
- May be Cleaned in Commercial Washing Machines
  Indoor Use Only Traps Dirt and Moisture at the Door

Made to order.

Allow 2-4 weeks.

1470 MACHINE WASHABLE: 3/8" thick					
Nominal Size	Estimated Weight				
2′ x 3′	(24″ x 35″)	4 lbs			
3' x 4'	(35″ x 47″)	7 lbs			
3′ x 5′	(35″ x 59″)	9 lbs			
3' x 10'	(35" x 119")	18 lbs			
4' x 6'	(45″ x 69″)	14 lbs			
4' x 8'	(45″ x 95″)	19 lbs			
36" wide	(35" wide)	2 lbs/lin ft			
48" wide	(45″ wide)	3 lbs/lin ft			

### SCRAPER MATS TYPE 2502 BUBBLE-EZE

HOSTESS STATIONS CASHIER STATIONS CHECK STANDS BEHIND COUNTERS



### CARPET MATS TYPE 1470 MACHINE WASHABLE

INDOOR ENTRANCES HIGH TRAFFIC CLEATED BACKING DURABLE NYLON





### **SOCIAL DISTANCE** – Adhesive Matting Product

- Absorbent Polypropylene Surface
- Use Indoor / Outdoor
- Approx. 1/16" thick, low profile good for wheelchairs and walkers
- Adhesive backing
- Backing won't leave residue or damage floors upon removal
- Stays in place Will not peel or curl up
- Storage temp range between 32 degrees F and 120 degrees F
- Light weight matting for heavy traffic areas – will last approx. three months

Description	Part Number	Pack		Case Height	Case Width	Case Length
Thank You For Practicing Social Distance size 25" x 36"	325SDM	Each	5 lbs.	6.5″	6.75″	38.5″
One Way Please size 17" x 24" (Vertical)	2417SMLM	4	2 lbs.	1″	17.5″	24.5″
Thank You For Covering Your Face size 17" x 24" (Vertical)	2417SMLM	4	2 lbs.	1″	17.5″	24.5″
Sanitize Your Hands size 17" x 24" (Horizontal)	2417SMLM	4	2 lbs.	1″	17.5″	24.5″
Please Wash Your Hands size 17" x 24" (Horizontal)	2417SMLM	4	2 lbs.	1″	17.5″	24.5″
Thank You for Practicing Social Distance size 17" x 24" (Horizontal)	2417SMLM	4	2 lbs.	1″	17.5″	24.5″
Play It Smart Stay 6 FT. Apart size 9" x 9"	99SMLM	10	5 lbs	1″	9″	12″

F.O.B. Azusa California 91702

SOCIAL DISTANCE

#### **ADVANTAGES**

STICKS TO MOST COMMERCIAL FLOOR SURFACES INCLUDING CONCRETE, LINOLEUM, CERAMIC TILE, QUARRY TILE AND LAMINATED FLOORS

MATS CAN BE LEFT IN PLACE WHILE SWEEPING, MOPPING OR USING FLOOR SCRUBBERS WITHOUT AFFECTING THE PERFORMANCE OF THE MATS



### 800 COCOA BRUSH – Vinyl Backed

- 100% Natural Cocoa Fibers
- Excellent Scraping Action
- Vinyl Backed to Protect Floors
- Use in Weather Protected Areas
- Optional Heavy Duty Bevel Edge (Brown)
- Cleans Easily with Vacuum
- Available Plain or with Logo

#### 800 COCOA BRUSH: 5/8" thick

Size	Estimated Weight	Edge Finish
2′ x 3′	9 lbs	no borders - order separately
3' x 4'	17 lbs	no borders - order separately
3′ x 5′	20 lbs	no borders - order separately
3′ x 6′	24 lbs	no borders - order separately
4′ x 6′	34 lbs	no borders - order separately
Roll		
78″ x 40 f	t 326 lbs	no borders - order separately

Customize this product with Message or Logo. Also available in Special Cuts. Recess Aluminum Frame - see listing under Tire-Tex below – model MF-4B.

### SCRAPER MATS TYPE 800 COCOA BRUSH



Colors: Natural or Charcoal

### Optional Heavy Duty (Brown) Bevel Edge Adds Safety.

all and any should

LOBBIES FOYERS ENTRANCES SCHOOLS CHURCHES






### 29 TIRE-TEX Carpet Tile

- Indoor/Outdoor Use
- ✤ 5 Year Surface Wear Warranty
- Golf Spike Resistant

- Made from Recycled Truck Tires
- ♦ Reinforced Rubber Backing
- Vacuum or Sweep to Clean

29 TIRE-TEX TILES: 3/8" thick			
Size	Estimated Weight	Description	
12" x 12"	2 lbs	Case quantity 25 Also sold individually	
Accessories			
Adhesive	12 lbs / gal	Covers approx. 125 sq ft	
MF3B Recess Alum Frame - 3/8" full bar length 20' - 6"	—	For use with Tire-Tex, special cut available*	
MF4B Recess Alum Frame - 1/2" full bar length 20' - 6"	_	For use with Cocoa Brush, special cut available*	

Special cut frames are furnished with mitered 90 degree corners, anchors and connecting pins. Recess frames can only be used for new concrete installations.



### **3548 ANCHOR-RUNNER** – Extra Heavy Duty Protection

- Heavy Gauge Transparent Vinyl
- Light Textured Surface Adds Safety

Also available in Special Cuts.

Rigid Anchor Points Help Hold it in Place on Most Carpets

Size			Esti	mated	Weigh	It
3548	ANCHO	R-RU	NNER:	5/16″	thick	

Size	Estimated Weigh
36″ x 50 ft	122 lbs
48″ x 50 ft	154 lbs

SCRAPER MATS TYPE 29 TIRE-TEX





### CARPET PROTECTOR

TYPE 3548 ANCHOR-RUNNER

Use in Offices, Hallways, Aisles and more.

PROLONG CARPET LIFE REDUCE MAINTENANCE TRANSPARENT

A Transparently Better Solution to Carpet Wear.



### CARPET-MATS TYPE 1485 NEEDLE-RIB

The Best Selling Commercial Mat.

LOBBIES FOYERS ENTRANCES

### 1485 NEEDLE-RIB Non-woven polypropylene sculptured ribs actively scrape

dirt from shoes and conceals it between the ribs until cleaning.

- 100% Polypropylene
- Vinyl Backed keeps Moisture from Floor
- Stain and Fade Resistant

- Effectively Traps Dirt
- Extremely Durable
- Indoor or Outdoor Use

### 1485 NEEDLE-RIB Approximately 3/8" th

Size	Estimated We	ight
2′ x 3′	5 lbs	
3' x 4'	9 lbs	
3′ x 5′	11 lbs	
3' x 10'	20 lbs	
3′ x 6′	12 lbs	
4′ x 6′	17 lbs	
4' x 8'	20 lbs	
Rolls		
36″ x 6	0 ft 115 lbs	
48″ x 6	0 ft 152 lbs	
72″ x 6	0 ft 192 lbs	
		Also available in



Also available in special cuts.



### **1438 TUF-PLUSH OLEFIN**

- 100% Olefin, Easy to Clean
- Vinyl Backed

- Fade and Stain Resistant
- Outstanding Absorption

1438 TUF-PLUSH Pre	mium Olefin Mat: 3/8" thick	
Size	Estimated Weight	
2' x 3'	5 lbs	
3' x 4'	10 lbs	
3′ x 5′	11 lbs	
3' x 10'	20 lbs	
4′ x 6′	17 lbs	
Rolls		
36″ x 60 ft	111 lbs	Also available
48" x 60 ft	142 lbs	in Special Cuts
	Size 2' x 3' 3' x 4' 3' x 5' 3' x 10' 4' x 6' Rolls 36" x 60 ft	2' x 3' 5 lbs 3' x 4' 10 lbs 3' x 5' 11 lbs 3' x 10' 20 lbs 4' x 6' 17 lbs Rolls 36" x 60 ft 111 lbs



# Tuf-Plush Colors Black Charcoal

INDOOR ENTRANCES HIGH TRAFFIC FLOOR PROTECTION ENHANCE SAFETY

### **CARPET MATS** TYPE 1487 CHEVRON-RIB





### **1487 CHEVRON-RIB HERRINGBONE**

- 100% Polypropylene, Easy to Clean
- **Course Fibers Scrape Debris from Shoes**
- ✤ Fade and Stain Resistant
- Vinyl Backed

#### 1487 CHEVRON-RIB High Traffic Mat, 3/8" thick

	Size	Estimated Weight	
2' x 3'		5 lbs	
	3' x 4'	10 lbs	
	3′ x 5′	11 lbs	
	4′ x 6′	16 lbs	
	4' x 8' 3' x 10'	22 lbs 20 lbs	
	Rolls		
	36″ x 60 ft	115 lbs	
	48″ x 60 ft	146 lbs	
	72" x 60 ft	227 lbs	Also available in Special Cuts.



### **CATALINA OLEFIN** Walk Off Mats – Standard or Premium

Indoor/Outdoor carpet mats trap dirt and moisture at the door.

- ✤ Fade Resistant
- Cleans Easily with a Vacuum or Hose
- Vinyl Backed
- Dries Quickly

_					
	CATALINA		CATALINA		
	1437 STANDA	RD DUTY: 5/16" thick	1462 PREMIL	JM DUTY: 3/8" thick	
	Size	Estimated Weight	Size	Estimated Weight	
	2′ x 3′	5 lbs	2' x 3'	6 lbs	
	3' x 4'	8 lbs	3' x 4'	9 lbs	
	3′ x 5′	11 lbs	3′ x 5′	12 lbs	
	3′ x 6′	12 lbs	3′ x 6′	13 lbs	
	3' x 10'	20 lbs	3' x 10'	21 lbs	
	4' x 6'	16 lbs	4' x 6'	17 lbs	
	4' x 8'	20 lbs	4' x 8'	22 lbs	
	4' x 10'	24 lbs	4' x 10'	26 lbs	
	Rolls		Rolls		
	36″ x 60 ft	105 lbs	36″ x 60 ft	118 lbs	
	48″ x 60 ft	149 lbs	48″ x 60 ft	146 lbs	
	72″ x 60 ft	208 lbs	72″ x 60 ft	211 lbs	

CARPET MATS TYPE 1437 CATALINA STANDARD

TYPE 1462 CATALINA PREMIUM



ENTRANCES TRANSITION AREAS

FLOOR PROTECTION

ENHANCE SAFETY



Also available in Special Cuts.

### WATERWELL II PARQUET

### CARPET MATS TYPE 1425 WATER WELL I

#### **Classic Colors**



ENTRANCES HIGH TRAFFIC AREAS FLOOR PROTECTION ENHANCE SAFETY

### TYPE 1426 WATER WELL II

### Parquet Colors



WATERWELL I

WATERWELL MATS FEATURE SKID RESISTANT BACKING PATTERN

### WATER WELL Walk Off & Entrance Mats – Classic or Parquet

Indoor carpet mats trap dirt and moisture at the door. Skid resistant.

- 100% polypropylene
- Rubber Molded Backing
- Cleans Easily with a Vacuum or Hose
- ✤ Traps More Than 1-1/2 Gallons of Water per sq. yard

1425 WATER WELL I - CLASSIC 3/8″ thick		1426 WATER WELL II - PARQUET 3/8″ thick	
Size	Estimated Weight	Size	Estimated Weight
2' x 3'	5 lbs	2' x 3'	5 lbs
3' x 4'	8 lbs	3' x 4'	8 lbs
3′ x 5′	13 lbs	3′ x 5′	13 lbs
3' x 10'	20 lbs	3′ x 10′	20 lbs
4' x 6'	23 lbs	4' x 6'	23 lbs
4' x 10'	26 lbs	4' x 10'	26 lbs

Custom sizes are not available for this product.

### **1452 NEWPORT Un-Backed Vinyl Coil Runner**

- 3/8" Overall thickness
- Un-backed vinyl no edging
- Indoor / Outdoor use for barefoot traffic
- Helps prevent slip & fall accidents.
- Shake or rinse to clean dries quickly.
- Great for use in locker rooms, showers, poolside, and other wet areas
- Available in brown or gray

1452 \			
 Size	Estimated Weight	Edge Finish	_
3′ x 5′	8 lbs	no borders	
4' x 6'	12 lbs	no borders	
 Rolls			_
36″ x 20 ft	31 lbs / lf	no borders	Also available
48″ x 20 ft	43 lbs / lf	no borders	in Special Cuts.



TYPE 1452

**SCRAPER MATS** 



LOGO OPTION: We offer custom logos on our Type 1450 Vinyl-Coil (same mat as 1452 but with Vinyl Backing)



### SCRAPER MATS TYPE 1042 WET AREA

Wet Area Colors



### **1042 AQUA SAFETY RUNNER**


- Low profile
- Open back provides excellent drainage
- Provides safety for barefoot traffic
- Indoor / Outdoor use

- Easy to clean
- Use in showers, locker-rooms, poolside, saunas, or any wet area
- ✤ ¼" Overall thickness
- ✤ Available in brown or blue

#### 1042 AQUA SAFETY RUNNER: 1/4" thick

Size	Estimated Weight	Edge Finish
36″ x 50 ft	110 lbs	no borders
48″ x 50 ft	160 lbs	no borders

Borders cannot be added to this product.



### **1352 NEWPORT Backed Vinyl Coil MAT**

- 3/8" Thick
- Vinyl backed mat.
- Low profile edge on all 4 sides
- Indoor / Outdoor
- Shake, vacuum, or rinse to clean
- Scraping action traps dirt, debris, & moisture at the door
- Available in black, brown, and gray

SizeEstimated WeightEdge Finish2' x 3'6 lbsBevel 4 sides3' x 5'15 lbsBevel 4 sides4' x 6'24 lbsBevel 4 sides	1352 N	EWPORT SCRAPER: 3/	8" thick MAT
3' x 5' 15 lbs Bevel 4 sides	Size	Estimated Weight	Edge Finish
	2′ x 3′	6 lbs	Bevel 4 sides
4' x 6' 24 lbs Bevel 4 sides	3′ x 5′	15 lbs	Bevel 4 sides
	4′ x 6′	24 lbs	Bevel 4 sides

### **MEDIUM TRAFFIC**

**SCRAPER MATS** 

NEWPORT<sup>®</sup>

Gray


Black

Brown

SAFE FOOTING

**EASY TO CLEAN** 

DURABLE VINYL COIL



### **1352 NEWPORT Backed Vinyl Coil RUNNER**

- ✤ 3/8" Overall thickness
- Vinyl backed runner NO EDGING
- Indoor / Outdoor use, recommended for mild traffic areas.
- Shake, vacuum, or rinse to clean
- Scraping action traps dirt, debris & moisture at the door
- Available in black, brown, and gray

1352 NEWP	ORT SCRAPER: 3/8'	' thick RUNNER
Size	Estimated Weight	Edge Finish
36″ x 5′	12 lbs	No edging
36″ x 10′	22 lbs	No edging
36″ x 20′ roll	42 lbs	No edging



### SCRAPER MATS TYPE 35 FINGER TOP



ENTRANCES BEHIND COUNTERS WORK STATIONS RESTROOMS

### SCRAPER MATS TYPE 1625 RIDGESCRAPER



This product available with CUSTOM LOGOS. Please request quote, information, etc.

### 35 FINGER TOP – Flexible Raised Finger Mat

- Durable Molded Rubber
- Bevel on all Sides for Safety
- Built-in Moisture Dam helps Retain Water
- Indoor/Outdoor Use
- ✤ Also Works as Anti-Fatigue Mat
- Excellent Scraping Action in any Weather

#### 35 FINGER TOP: 5/8" thick

Size	Estimated Weight
24″ x 32″	11 lbs
32″ x 39″	18 lbs
36″ x 72″	38 lbs





**COLOR: BLACK** 

### **1625 RIDGESCRAPER** – Heavy Duty Rubber Safety Mat

- Indoor/Outdoor Use
- Promotes Safety
- Cleated Backing Helps Prevent Movement
- Now available with logos

\$	Reduces	Slips	and	Falls
----	---------	-------	-----	-------

- Resilient for Worker Comfort
- Tapered Edge 4 Sides

#### 1625 RIDGESCRAPER: 3/8" thick

Si	ze	ł
3′ 4′	x	6'
3'	Х	10'*


22 lbs 30 lbs 44 lbs

**Estimated Weight** 

COLOR: BLACK (Plain Mats) LOGO MATS: MANY COLORS

\* This mat is fused and will show a seam.

21



### **1082 PINNACLE** - Upscale Berber Anti-Fatigue Floor Covering


- Commercial Grade Berber Laminated onto Quality Sponge
- Exceptional Worker Comfort

Standard and Custom Sizes

1082 PINNACLE: 1" thick			
Size	Estimated Weight	Edge Finish	
3′ x 5′	24 lbs	Tapered Edge	
4' x 6'	39 lbs	Tapered Edge	
Special Cut			
39-1/2" wide	6 lbs / lf	Square Edge*	
79" wide	11 lbs / lf	Square Edge*	
158" wide	22 lbs / lf	Square Edge*	

\* Optional tapered edge may be added at no extra cost, please specify at time ordering. Note: This product is MADE TO ORDER and will require extended lead time. Not for use in wet areas.

# ANTI-FATIGUE



UPSCALE LOOK

ULTRA THICK

HIGH HEEL RESISTANT

HI-QUALITY BERBER

DEPARTMENT STORES

HOTELS

**PHARMACIES** 



Additional color selections available – see page 7 (1410 & 1422) colors.



### ANTI-FATIGUE TYPE 2200 BLACK CLOUD-RUNNER

CUSTOM CUT KITCHENS BEHIND COUNTERS ASSEMBLY LINES PREP AREAS INDUSTRIAL COMMERCIAL

BEFORE

### AFTER

### 2200 BLACK CLOUD-RUNNER - Anti-Fatigue Nitrile Runner

- Grease Proof Nitrile Formula
- Lightweight and Easy to Clean
- Non-Absorbent Closed Cell Formula
- Tapered Safety Edge

- Textured Surface Prevents Slips
- Continuous Lengths for Larger Areas
- **\*** Ultimate Anti-Fatigue Comfort

2200 BL/	ACK CLOUD-RUNNER	: 3/4" thick
Size	Style	Estimated Weight
24″ x 75 ft	Solid or With Holes	134 lbs
36″ x 75 ft	Solid or With Holes	198 lbs
48″ x 75 ft	Solid or With Holes	291 lbs

Available in SOLID TOP or with DRAIN HOLES.





**Color: Black** 

### **2300 WALRUS HIDE**

Quite possibly one of the most versatile Anti-Fatigue mats available today. We've combined the top selling Anti-Fatigue mat with a patented Anti-Slip surface coating which yields an extremely comfortable mat available in standard mat sizes as well as seamless custom applications.

- Closed Cell Sponge with Ultra Durable Anti-Slip Top Coat
- Seamless Top

- Easy to Clean Surface
- Custom Shapes
- Insulating

Safety Edge Reduces Tripping

2300 WALRUS HIDE		
Size	Estimated Wt	
3' x 4'	11 lbs	
3′ x 5′	13 lbs	
Custom Sizes	.8 lbs/sq ft	


ANTI-FATIGUE

2-Year Pro-rated Wear Warranty

Extraordinary Anti-Fatigue Mat.

BEHIND COUNTERS INDUSTRIAL COMMERCIAL WORK STATIONS CASHIER STATIONS WALL to WALL





### 2500 COMFORT ZONE- Interlocking Rubber Anti-fatigue Mats

- Molded Rubber
- Molded Bevel Safety Edge
- Single or Connectable Sections
- Grease Resistant

- Anti-Slip Pebbled Surface
- Exceptional Worker Comfort
- Insulating Honeycomb Backing

2500 COMFORT ZONE: 1/2" thick			k
 Stock Number	Style	Approx. Size	Estimated Weight
2500-RE28	End	28″ x 36″	12 lbs
2500-RE36	End	36″ x 24″	12 lbs
2500-RC28	Center	28″ x 36″	12 lbs
2500-RC36	Center	36″ x 24″	12 lbs
2500-RS	Single	28″ x 36″	12 lbs

Note: Not recommended for use under high heels or chairs.

### ANTI-FATIGUE TYPE 2500 COMFORT ZONE



CHECK STANDS WORK STATIONS ASSEMBLY LINES BEHIND COUNTERS INDUSTRIAL AREAS INTERLOCKING





### ANTI-FATIGUE TYPE 1075 CUSHION COMFORT

**CROSS SECTION** 

LAMINATED VINYL TOP



CHECK STANDS WORK STATIONS ASSEMBLY LINES BEHIND COUNTERS CUSTOM SIZES

**1075 CUSHION COMFORT**–Anti-fatigue Mats & Runners

- Custom or Standard Sizes
- Exceptional Worker Comfort
- Safety Bevel Edge all Sides
- Attractive Marbleized Surface
- ✤ Insulated Backing
- Durable Surface Bonded to Sponge Base

1075	CUSHION	COMFORT:	1/2" thick
1075	COSITION	COMITONI.	

Size	Estimated Weight
2′ x 3′	7 lbs
3′ x 5′	16 lbs
4' x 6' Cuts and Rolls	27 lbs
24" wide	3 lbs / lf
36" wide	5 lbs / lf
48" wide	6 lbs / lf

Rolls available up to 30 ft. long. This product is made to order. Please allow 3 to 4 weeks lead time. Note: Not recommended for use under high heels or chairs. Not suitable for use in wet areas.

# Marbled Blue

**Marbled Black** 

Solid Black

#### Marbled Dark Gray




### **TREDLITE** – Sponge Vinyl Runners & Mats

- Increase Comfort & Safety
- Slip Resistant Surface Pebbled or Ribbed
- Insulates Against Cold or Noise
- ✤ Economical

#### TREDLITE SPONGE VINYL RUNNERS & MATS

Туре No	Surface	Thickness	Size	Edge	Estimated Wt
		3/8″	24″ x 60 ft		60 lbs
1025	Ribbed or	3/8″	36″ x 60 ft	Rounded	97 lbs
	Pebbled	3/8″	48″ x 60 ft	2 Sides	137 lbs
		3/8″	72″ x 60 ft		186 lbs
		5/8″	24″ x 60 ft		110 lbs
1026	Ribbed	5/8″	36″ x 60 ft	Rounded	185 lbs
	Only	5/8″	48" x 60 ft	2 Sides	245 lbs
	Optional E	Bevel Edge can be	added to end of ru	nners above.	
1027	Ribbed or	3/8″	24″ x 36″	Rounded	5 lbs
	Pebbled	3/8″	36" x 60"	4 Sides	10 lbs
1028	Ribbed	5/8″	24″ x 36″	Rounded	6 lbs
	Only	5/8″	36″ x 60″	4 Sides	14 lbs

ANTI-FATIGUE TYPE 1025, 1026, 1027, 1028 TREDLITE



HOSTESS STATIONS CASHIER STATIONS CHECK STANDS BEHIND COUNTERS INDUSTRIAL





1053 with Yellow Safety Edge

1054 with Solid Color Top

# 1053 CUSHION DIAMOND-DEKPLATE with Yellow Safety Edge 1054 CUSHION DIAMOND-DEKPLATE with Solid Color Top

Deeply embossed cushioned vinyl runner combines Anti-Fatigue comfort with excellent security under foot. The 1053 Yellow Edge option clearly delineates and brings attention to areas requiring caution.

All Sides Beveled for Added Safety

Chemical Resistant Surface NOT for Use in Wet Areas

1(	053 & 1054 CUSHION	DIAMOND-DEKPLATE: 9/16	5″ thick
Model	Approx. Size	Style	Est. Weight
1053	2' x 3'	Black w/Yellow Edge	7 lbs
1053	2' x 3'	Gray w/Yellow Edge	7 lbs
1053	3' x 5'	Black w/Yellow Edge	16 lbs
1053	3' x 5'	Gray w/Yellow Edge	16 lbs
1054	2' x 3'	Black Solid Color Top	7 lbs
1054	2' x 3'	Gray Solid Color Top	7 lbs
1054	3' x 5'	Black Solid Color Top	16 lbs
1054	3' x 5'	Gray Solid Color Top	16 lbs
1053	36″ x 75′	Black w/Yellow Edge	248 lbs
1053	48″ x 75′	Gray w/Yellow Edge	342 lbs
1054	36″ x 75′	Black Solid Color Top	248 lbs
1054	48″ x 75′	Gray Solid Color Top	342 lbs

This product is available in custom lengths. Some sizes/colors are made to order and have extended lead time.



### **1031 DURATRED – Golf Spike Resistant Rubber**

- Rayon and Nylon Reinforced for Use in Heavy Traffic
- Extra Wide Corrugations for Easy Sweeping and Cleaning

Size

36" x 22 ft

1031 DURATRED: 1/4" thick

**Estimated Weight** 

135 lbs

Note - Not grease or oil resistant.

Spike and Cleat Resistant

Slip Resistant

Also available

in Special Cuts.

## **ANTI-FATIGUE**

TYPE 1053 & 1054

**CUSHION DIAMOND-DEKPLATE** 

#### CROSS SECTION

LAMINATED VINYL TOP



**CHECKSTANDS** WORK STATIONS **ASSEMBLY LINES** COUNTERS **CUSTOM SIZES** 

**RUNNER** MATTING **TYPE 1031 DURATRED** 

#### Black

**GOLF COURSES** WEIGHT ROOMS **HORSE TRAILERS HOCKEY RINKS GENERAL INDUSTRIAL** 



### RUNNER MATTING TYPE 1001 PRO-TEKT

### Light Weight and Fine Textured.

### **1001 PRO-TEKT**– Cost Effective Slip Resistant Vinyl Runner

181 lbs

- Low Profile Reduces Trip Hazards
- Light Weight and Flexible
- Pebble Surface adds Slip Resistance

72" x 60 ft

Cuts Easily for Custom Fit

1001 PRC	-TEKT: 1/8" thick
Size	Estimated Weight
36″ x 60 ft	98 lbs
48" x 60 ft	105 lbs

ick ed Weight

> Also available in Special Cuts.



### RUNNER MATTING

TYPE 1008 KLEEN-RITE

#### Black

Durable and Abrasion Resistant.

# 1008 KLEEN-RITE – Textured Rubber Runner

- Non-Directional Pattern
  Provides Safe Footing
- Helps Absorb Noise

- Ideal for Anti-Slip Surface on Utility Equipment, Golf carts, etc.
- Protects Floors


#### 08 KLEEN-RITE: 3/32" thick Estimated Weight

48" x 150 ft

Size


345 lbs

Also available in Special Cuts.



### RUNNER MATTING

TYPE 1000 RUBBER TYPE 1010 VINYL TYPE 1011 VINYL



EZY KLEEN" Round-Rib

### **CORRUGATED "DEEP GROOVE" RUNNERS**

- Floor Protection
- Effectively Scrapes Debris from Shoes
- Pliable

Cleans Easily

Promotes Safe Footing

#### 1000 / 1010 CORRUGATED RUNNERS

Туре No	Material	Size	Weight	Color	Thickness
1000	Rubber	24″ x 150 ft	230 lbs	Black	1/8″
1000	Rubber	36″ x 150 ft	308 lbs	Black	1/8″
1000	Rubber	48″ x 150 ft	430 lbs	Black	1/8″
1000	Rubber	72″ x 75 ft	380 lbs	Black	1/8″
1010	Vinyl	24" x 105 ft	146 lbs	Black	1/8″
1010	Vinyl	36″ x 105 ft	228 lbs	Black	1/8″
1010	Vinyl	48" x 105 ft	294 lbs	Black	1/8″

Also available in Special Cuts.


### **EZY KLEEN "ROUND RIB" RUNNERS**

- Floor Protection
- Resistant to many Acids and Chemicals
- Effectively Scrapes Debris from Shoes
- Promotes Safe Footing

1011 EZY KLEEN RUNNERS					
Type No	Material	Size	Weight	Color	Thickness
1011	Vinyl	24″ x 105 ft	136 lbs	Black	1/8″
1011	Vinyl	36″ x 105 ft	213 lbs	Black or Gray	1/8″
1011	Vinyl	48" x 105 ft	280 lbs	Black	1/8″
1011	Vinyl	60″ x 105 ft	457 lbs	Black	1/8″

Also available in Special Cuts.

Note: Rubber material tends to remain more pliable than vinyl in cold conditions and also resists curling, shrinking and separating. We do not recommend cementing or gluing these materials to floor.



### **ANTI-SLIP TYPE 1051** DIAMOND PLATE

### Black Gray **1051 DIAMOND PLATE** – Vinyl Deckplate Runner **Promotes** Long Wearing Vinyl for Safety and Heavy Duty Use Attractive and Practical **Protects** Floors. Also available in Special Cuts.



1051 DIAMOND PLATE: 5/32" thick



### **1060 MILITARY DIAMOND SWITCHBOARD**

Insulating for High Voltage Application, Max. 3000 VAC

Resistant to Normal Oils and

Embossed Deckplate Pattern

Industrial Cleaners

Proof Tested at 15,000 Volts over Entire Surface ٠

Size

Dielectric Test - 30,000 volts

- Tested to Mil-DTL-15562G Type III
- Oil, Ozone, Fire and Corona Resistant
- May be Exposed to Sulfuric Acid

**Estimated Weight** 

36" x 75 ft


238 lbs

#### Also available in Special Cuts.

### **SWITCHBOARD TYPE 1060 MILITARY SWITCHBOARD**

Attractive diamond deckplate surface pattern offers added slip resistance.

Gray



Maximum use voltage 17,000 VAC

### **SWITCHBOARD TYPE 1050** CORRUGATED **SWITCHBOARD**

Black

### **1050 A.S.T.M. CORRUGATED SWITCHBOARD**

- Protection against electrical shock around high voltage apparatus
- Conforms to OSHA requirements & tested to ASTM D-178 Type II Class II
- Meets all optional requirements for Ozone, Flame and Oil resistance
- Proof Tested at 20,000 VAC
- Dielectric Test Voltage 30,000 VAC

**1050 CORRUGATED SWITCHBOARD: 1/4" thick** 

Size	Estimated Weight	
36″ x 75 ft	390 lbs	

Also available in Special Cuts.



**Protect** Your Personnel

### **SWITCHBOARD TYPE 1052 SMOOTH TOP SWITCHBOARD**

Black

Blue

### **1052 SMOOTH TOP SWITCHBOARD**

- Meets requirements for Mil-DTL-15562G, Type II
- Durable Smooth Vinyl
- Flame and Abrasion Resistant

- Easy to Clean Smooth Surface
- Insulating for High Voltage Application Not Exceeding 3,000 volts

1052 SMOOTH TOP SWITCHBOARD: 1/8" thick

Size **Estimated Weight** 

Also available in Special Cuts.



- Durable Molded Rubber not Recycled
- Molded Safety Bevel Edge
- No Gluing, Easy Installation
- Low Maintenance, Clean with Soap and Water
- Protect Floors from Dropped Weights
- ♦ Anti-Slip Surface

#### 2560 TILE LOCK: 3/8" thick

Section	Size	Estimated Weight
Full Block	2′ x 2′	12 lbs
Border	1′ x 2′	6 lbs
Corner (outside)	1' x 2' x 2'	9 lbs

This product is special order, allow 4 to 6 weeks lead time.


### SPORTS MATTING TYPE 2560 TILE LOCK

### WEIGHT ROOMS

GYMS

NON-GREASE WORK STATIONS

**REDUCES NOISE** 



FULL BLOCK

OUTSIDE

### **1035 ENVIRO-GYM SPORTSFLOOR** – Made from recycled

crumb rubber. This Easy-To-Install\* sportsfloor is extremely durable and attractive. Plus it is eco-friendly.

- Recycled SVR Tire Rubber
- Indoor/Outdoor

Color: Black Only

Use: Indoors Only

- Easy to Clean, just Damp Mop and let Dry
- Solid Black Mats are 100% Recycled Material, Standard Ration Speckled Mats are 85% Recycled

	1035 ENVIRO-GYM: 3/8"	thick
Size	Color	Estimated Wt
48″ x 50 ft	Solid Black	400 lbs
48″ x 50 ft	Colored Speckled (20%)	400 lbs
Adhesive	4 gal Pail	52 lbs (covers 400 sq ft)

Full roll sales only. Special Order, allow 2-4 weeks lead time.

### SPORTS MATTING TYPE 1035 ENVIRO-GYM

GYMS FITNESS STUDIOS LOCKER ROOMS DECKS & PATIOS ICE RINKS WEIGHT ROOMS DECKS/PATIOS ROOF WALKWAY

#### Colors

Solid Black

#### Red Speckled

#### **Green Speckled**

#### **Blue Speckled**



### 5051 TAC-MAT – Contaminate Control Dry Mat

- 4 Sets of 30 Disposable Peel-Off Sheets per Pad
- Thin Layers of Adhesive Coated Film Effectively Removes Dirt, Contaminants & Particulates from Shoes
- Adhesive Backing Secures Pad to Floor
- **\*** Water Based Adhesive

5051 TAC-MAT: 3/16″ thick		
Size	Estimated Weight	
18″ x 36″	6 lbs	
26″ x 45″	11 lbs	





### SPECIALTY MATTING TYPE 5051 TAC-MAT

CLEAN ROOMS PHARMACEUTICALS MICROELECTRONICS FOOD PROCESSING MEDICAL DUST CONTROL

#### Blue

White

Gray

### SPECIALTY MATTING TYPE 402 SANI-MATE

If Appearance Matters, Don't Leave Out the Restroom!

Black

### **402 SANI-MATE** – Disposable Urinal & Commode Mats

- Up to 30 Day Protection
- Absorbent 50 oz Pad
- Eliminate Spot Mopping
- Odor Control
- Enhances Restroom Image
- ♦ Mats are Packed Six Per Case

402 SANI-MATE		
Style	Size	Estimated Weight
402-I Urinal	21" x 18-1/2"	8 lbs per cs/6
402-II Commode	23 -1/2" x 22"	9 lbs per cs/6



## 2554 DRI-DEK<sup>®</sup> Interlocking "Snap Together" Vinyl Tiles

Flow-through Design for Best Drainage


Extensive Color Selection


- Excellent Slip Resistance from Wet Floor
- EasyCut for Custom Installations
- Contains OXY-B1 for Mold, Mildew and Bacteria Protection
- Safety Bevel Edge and Corner Pieces help meet OSHA regs

2554 DRI-DEK®: 9/16" thick		
Description	Size	Estimated Weight
TILE	12" x 12"	1 lbs.
BEVEL EDGE	2″ x 12″	4 oz.
CORNER	2″ x 2″	1 oz.

## INTERLOCKING TILES TYPE 2554 DRI-DEK®

WORK STATIONS SHOWERS ASSEMBLY LINES BEHIND COUNTERS SAUNAS POOLS & SPAS COMPARTMENTS LOCKER ROOMS





## INTERLOCKING TILES TYPE 2557 POLY-LOK

WORK STATIONS SHOWERS INDUSTRIAL AREAS BEHIND COUNTERS ANIMAL CAGES POOLS & SPAS HORSE STALLS LOCKER ROOMS

Blue

Green

Yellow

Gray

Black

Red

#### **2557 POLY-LOK** – Interlocking "Heavy Duty" Vinyl Tiles

- Excellent Slip Resistance from Wet Floors
- Indoor & Outdoor Use
- Not Affected by Heat, Cold, or Sun
- May be Cut for Custom Fit

- Safety Bevel Edge System Helps Reduce Tripping
- Open Grids for Best Drainage
- UV Stabilized and Fungus Resistant
- Made of 100% Recycled PVC

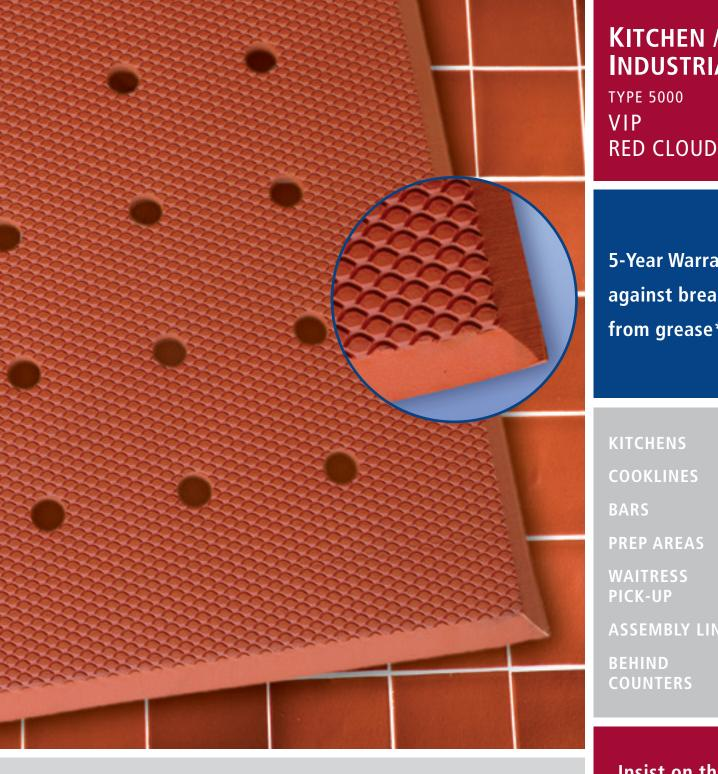
#### 2557 POLY-LOK: 3/4" thick

Style No.	Description	Size	Estimated Weight	Color
2557HD	Tile, Heavy Duty*	12″ x 12″	1.5 lbs.	Black
2557STD	Tile, Std. Duty	12″ x 12″	1.5 lbs.	Black
2557STD	Tile, Std. Duty	12″ x 12″	1.5 lbs.	Colors
2557CR 2557CR	Corner Ramp** Corner Ramp**	2 1/2" x 14" 2 1/2" x 14"	0.5 lbs. 0.5 lbs.	Black Colors***
2557ER 2557ER	Edge Ramp** Edge Ramp**	2 1/2" x 12" 2 1/2" x 12"	0.5 lbs. 0.5 lbs.	Black Colors***

\* May be used for forklift traffic.

\*\* Specify MALE or FEMALE when ordering ramps.

\*\*\* Not available in all colors.



#### **KITCHEN / INDUSTRIAL** TYPE 5000 VIP

**5-Year Warranty** against breakdown from grease\*

**KITCHENS COOKLINES** BARS **PREP AREAS** WAITRESS PICK-UP **ASSEMBLY LINES BEHIND** 

Insist on the

Matter.

## 5000 VIP RED CLOUD – Ultimate Anti-Fatigue Solution

Light Weight, Easy to Clean

Size

- Tapered Safety Edge
- Drainage Holes
- Grease Proof

- Anti-Slip Textured Surface
- Non-Absorbent "Closed-Cell" Nitrile Rubber
- Extremely Comfortable

**Estimated Weight** 

**Best when** Performance and Quality

3' x 5' 14 lbs

\*Prorated and mats must be maintained according to factory recommendations. NOTE: Not for use in wet areas. IMPORTANT: See cleaning requirements, Pg. 52.



## **KITCHEN / INDUSTRIAL** TYPE 2200

**5-Year Warranty** against breakdown from grease\*

CASHIER STATIONS **KITCHENS** LABORATORIES BARS **PREP AREAS** WAITRESS PICK-UP ASSEMBLY LINES **BEHIND COUNTERS** 

SOLID TOP OR WITH DRAIN HOLES

## 2200 VIP BLACK CLOUD – Ultimate Anti-Fatigue Solution

- Light Weight, Easy to Clean
- Tapered Safety Edge
- Drainage Holes or Solid Top
- Grease Proof

- Anti-Slip Textured Surface
- Non-Absorbent "Closed-Cell" Nitrile Rubber
- Extremely Comfortable

2200 VIP BLACK CLOUD: 3/4" thick			
Product No.	Style	Size	Estimated Weight
2200-35	Solid Top	3′ x 5′	14 lbs.
2200-35H	Drainage Holes	3′ x 5′	14 lbs.
2200-23	Solid Top	2′ x 3′	6 lbs.

Black color does not show dirt like standard red mats. Ideal for areas exposed to public view.

\*Prorated and mats must be maintained according to factory recommendations. NOTE: Not for use in wet areas. IMPORTANT: See cleaning requirements, Pg. 52.



#### 2520 VIP DELUXE – Heavy Duty Rubber Anti-Fatigue & Anti-Slip

- 7/8" Overall Thickness
- Excellent Drainage
- Grease Proof/General Purpose Versions
- Anti-Slip Provides Safe Footing
- The Industry's "Work-Horse"

#### **2521 VIP LITE** – Light Duty version of our heavier mat above

- 1/2" Overall Thickness
- Grease Resistant & General Purpose Versions

2520 VIP DELUXE / 2521 VIP LITE				
Product No.	Version	Size	Thickness	Estimated Weight
2520	VIP DELUXE	58 1/2" x 39"	7/8″	40 lbs
2520	VIP DELUXE	29" x 39"	7/8″	21 lbs
2521	VIP LITE	58 1/2" x 39"	1/2″	30 lbs
2521	VIP LITE	29″ x 39″	1/2″	19 lbs

\*Prorated and mats must be maintained according to factory recommendations. IMPORTANT: See Cleaning Requirements, Pg 52.

## KITCHEN / INDUSTRIAL TYPE 2520 VIP DELUXE

VIP DELUXE RED has a 5-Year Warranty against breakdown from grease\*

VIP DELUXE BLACK has a 1-Year Warranty for general use in bars, and non-grease service areas\*

RECOMMENDED USAGE VIP DELUXE - BLACK BARS NON-GREASE SERVICE AREAS


VIP DELUXE - RED COOK LINES FRY STATIONS GREASY INDUSTRIAL AREAS

TYPE 2521 **VIP LITE** 

VIP LITE RED Warranted against breakdown from grease for 2 years in light grease applications.\*

#### RECOMMENDED USAGE VIP LITE - BLACK BARS NON-GREASE SERVICE AREAS

VIP LITE - RED LIGHT GREASE AREAS 39




#### 3525 VIP TUFFDEK – Heavy Duty Rubber Anti-Fatigue & Anti-Slip

- Improved Productivity
- ◆ Grease Resistant or General Purpose

- 3/4" Thick
- The Lighter "Heavy Duty Mat" Excellent Drainage

3525 VI	P TUFFDEK: 3/4" thick
Size	Estimated Wt
3′ x 5′	33 lbs
3′ x 3′	21 lbs
3′ x 2′	14 lbs

\*Prorated and mats must be maintained according to factory recommendations. IMPORTANT: See Cleaning Requirements, Pg 52.



#### 3520 VIP FLOORMATE – Heavy Duty Rubber Anti-Fatigue & Anti-Slip

Improved Productivity

♦ 7/8" Thick

- Economical Alternative Thick Mat

Grease Resistant and General Purpose

3520 VIP	FLOORMATE: 7/8″ thick	
 Size	Estimated Wt	
58-1/2" x 39"	41 lbs	
29″ x 39″	21 lbs	

## KITCHEN / INDUSTRIAL TYPE 3525 VIP TUFFDEK

VIP TUFFDEK RED 2-Year Warranty against breakdown from light grease\*

VIP TUFFDEK BLACK General Purpose – For use in bars, service areas and any non-grease kitchen / industrial area.

RESORTS WAITRESS PICK-UP PREP AREAS ASSEMBLY LINES

## KITCHEN / INDUSTRIAL TYPE 3520 VIP FLOORMATE

VIP FLOORMATE RED 2-Year Warranty against breakdown from moderate grease\*

VIP FLOORMATE BLACK General Purpose – For use in bars, service areas and any non-grease kitchen / industrial area.

DISHWASH WAITRESS PICK-UP INDUSTRIAL PREP AREAS

\*Prorated and mats must be maintained according to factory recommendations. IMPORTANT: See Cleaning Requirements, Pg 52.

40



#### 2540 VIP GUARDIAN – High Quality, Light Weight Grease Proof Mat

- Non-Absorbent Closed-Cell Rubber
- 100% Nitrile Grease Proof Formula
- Excellent Drainage for Wet Areas

- Reversible for Extended Life
- Low Profile, Only 1/4" Thick
- Anti-Slip & Anti-Fatigue

2540 VIP GUARDIAN: 1/4" thick		
Size**	Estimated Weight	
3′ x 5′	18 lbs	
3' x 10'	36 lbs	
3′ x 15′	55 lbs	

\* Prorated and mats must be maintained according to factory recommendations.


\*\* Sizes longer than 5 ft are seamed. Note: Not recommended for wheeled equipment traffic.

IMPORTANT: See Cleaning Requirements, Pg. 52.


### KITCHEN / INDUSTRIAL TYPE 2540 VIP GUARDIAN

2-Year Warranty against breakdown from grease\*

LIGHT DUTY KITCHENS BARS PREP AREAS WAITRESS PICK-UP ASSEMBLY LINES BEHIND COUNTERS



Both Red and Black Versions are Grease Proof.



## 4420 VIP DURALOK – Heavy Duty Interlocking Matting

- 3/4" Overall Thick Rubber
- Excellent Drainage
- Grease Resistant And General Purpose Versions
- Center and End Sections Easily Accommodate Any Area

#### Anti-Slip and Anti-Fatigue

- Molded Connector System
- Molded Bevel Edging or Stub Edge Style

#### 4420 VIP DURALOK: 3/4" thick

Size	Estimated Weight
Bevel Edge Style: Center, End or Single 38" x 61"	50 lbs
Stub Edge Style: Center, End or Single 3' x 5'	47 lbs

KITCHEN / INDUSTRIAL TYPE 4420 VIP DURALOK

2-Year Warranty against breakdown from grease\*

Eliminates the Need for Extra Connectors or add-on Bevel.

KITCHENS BARS PREP AREAS WAITRESS PICK-UP ASSEMBLY LINES BEHIND COUNTERS

BLACK - General Purpose For use in bars, service areas and any non-grease kitchen / industrial area.

RED - Grease Resistant For use in light to moderate grease applications.

\* Prorated and mats must be maintained according to factory recommendations. IMPORTANT: See Cleaning Requirements, Pg. 52.



## VIP TOPDEK – Molded Bevel Edge Rubber Mats

- 1/2" Overall Thick Rubber
- Light Grease Resistant and General Purpose Versions
- Excellent Drainage

- Anti-Slip and Anti-Fatigue
- Heavier Senior or Light Weight Junior Versions

#### 2522 VIP TOPDEK SENIOR: 1/2" thick

Туре	Size	Estimated Weight
2522 SENIOR	3'x 5'	25 lbs
2522 SENIOR	3'x 9'-10"	50 lbs
2522 SENIOR	3′x 14′-8″	75 lbs
2522 SENIOR	3'x 19'-6"	100 lbs

#### 2530 VIP TOPDEK JUNIOR: 1/2" thick

Туре	Size	Estimated Weight
2530 JUNIOR	3'x 5'	20 lbs
2530 JUNIOR	3'x 9'-10"	40 lbs
2530 JUNIOR	3'x 14'-8"	60 lbs
2530 JUNIOR	3'x 19'-6"	80 lbs

Note: Sections larger than 5 ft. long are fused and will show a seam.

\* Prorated and mats must be maintained according to factory recommendations. IMPORTANT: See Cleaning Requirements, Pg. 52.

#### KITCHEN / INDUSTRIAL TYPE 2522 VIP TOPDEK SENIOR TYPE 2530 VIP TOPDEK JUNIOR

RED - Grease Resistant See warranty applications.

Warranty: 2522 -\*1 year moderate grease


Warranty: 2530 -\*1 year light grease

\*Warranted against breakdown from grease.

The Most Popular Mats in the Industry!

DISHWASH BARS PREP AREAS WAITRESS PICK-UP ASSEMBLY LINES BEHIND COUNTERS WORK STATIONS

BLACK - General Purpose For use in bars, service areas and any non-grease kitchen / industrial area.



#### 2523 VIP PRIMA – Connecting Rubber Mat System

- 1/2" Overall Thick Rubber
- Excellent Drainage
- Light Grease Resistant and General Purpose Versions
- Anti-Slip and Anti-Fatigue
- Light Weight for Easy Handling
- Snap Together to Easily Accommodate Any Area, Even 90 Degree Turns

#### 2523 VIP PRIMA: 3/8" thick

Size	Estimated Weight
3' x 3'	15 lbs
2523	VIP PRIMA: 1/2" thick
Size	Estimated Weight
3′ x 5′	30 lbs

3x3 and 3x5 mats do not interlock to each other. 3x5 interlocks on the 3f ends but only to other 3x5 mats.

### 2535 HONEYCOMB – Medium Duty Anti-Slip/Anti-Fatigue

- Honeycomb Design Adds Product Strength
- Light to Medium Applications
- Grease Resistant and General Purpose Versions
- Anti-Slip Surface Provides Safe Footing
- Excellent Drainage

#### 2535 HONEYCOMB: 9/16" thick

Size	Estimated Weight
Available in General Purpose Brown or Red	
3' x 6'	32 lbs
3' x 4'	20 lbs
3' x 3'	15 lbs
3' x 2'	11 lbs

## KITCHEN / INDUSTRIAL TYPE 2523 VIP PRIMA

# No Connectors to Lose!

BLACK - General Purpose For use in bars, service areas and any non-grease kitchen / industrial area.

RED - Grease Resistant For use in light grease applications.

## LIGHT DUTY KITCHENS BARS PREP AREAS WAITRESS PICK-UP ASSEMBLY LINES BEHIND COUNTERS

#### TYPE 2535 HONEYCOMB

BROWN - General Purpose For use in bars, service areas and any non-grease kitchen / industrial area.

RED - Grease Resistant For use in light grease applications.

#### IMPORTANT: See Cleaning Requirements, Pg. 52.



## **KITCHEN / INDUSTRIAL** TYPE 1631 NI-RIB RUNNER



WALK-INS AREAS **PREP AREAS** WAITRESS PICK-UP **SHOWERS** LOCKER ROOMS **BEHIND** COUNTERS

#### 1631 NI-RIB – Versatile Nitrile Rubber Safety Runner

- ✤ 1/4" Overall Thick Rubber
- Reversible Use Rib Side Up or Knob Side Up
- Grease Resistant for Areas of Minimal **Exposure to Grease**
- Light weight, Easy to Handle
- Anti-Slip "V" Rib surface Enhances Safety
- Available in Solid and Perforated Versions for Areas Requiring Drainage

1631 NI-RIB: 1/4" thick				
Туре	Size	Style	Estimated Weight	
1631	36″ x 60 ft	Solid	280 lbs	
1631	48″ x 60 ft	Solid	384 lbs	
1631V	36″ x 60 ft	Perforated	262 lbs	
1631V	48″ x 60 ft	Perforated	369 lbs	

Also available in Special Cuts. Note: Runners may be fused in sections.





## KITCHEN / INDUSTRIAL TYPE 1640 REVERS-A-MAT

Reversible for Extended Life.

ASSEMBLY LINES TRANSITION AREAS WALK-IN COOLERS PREP AREAS WAITRESS PICK-UP DISHWASH BEHIND COUNTERS BARS

**Black: General Purpose** 

#### **Red: Grease Resistant**



## 1640 REVERS-A-MAT – Reversible Rubber Safety Runner

- 3/8" Overall Thick Rubber
- Light Weight, Easy to handle
- General Purpose or Grease Resistant for Areas Of Minimal Exposure To Grease
- Anti-Slip Knob Surface
- Anti-Fatigue for Worker Comfort
- Reduces Breakage of Dropped Objects
- \* Excellent Drainage in Wet Areas

#### 1640 REVERS-A-MAT: 3/8" thick

Estimated Weight

36" x 64 ft

Size

280 lbs

Also available in Special Cuts. Note: Runners may be fused in sections and show seam.



## **KITCHEN** / **NDUSTRIAL TYPE 1435 SLIP-GARD**

#### Brown

### 1435 SLIP-GARD – Mineral Coated Anti-Slip Runner

- Crushed Garnet Surface
- Polyurethane Backing Remains Flexible
- Extra Heavy Duty
- ♦ Grease Resistant

1435 SLIP	-GARD: 1/8" thick	
Size	Estimated Weight	
3′ x 5′	15 lbs	
3' x 10'	31 lbs	Also available
36" x 40 ft	134 lbs	in Special Cuts.



## **KITCHEN / INDUSTRIAL** TYPE 6477 PORTAMAT RACK

Speeds up handling, cleaning, and drying of kitchen, bar and industrial mats.

## **Fully Assembled** or Knock Down



Promotes Safety

## **6477 PORTAMAT TRANSPORTER and WASH RACK**

- Transport Your Soiled Mats with Ease
- 500 Lbs Capacity
- 16 Gauge Cold Rolled 1" Tubular Steel
- Saves Time and Labor

#### Holds Up to 10 Large Mats (With Holes)

- Zinc Plated
- ♦ 5" Swivel Casters

#### **6477 PORTAMAT TRANSPORTER**

Type No.	Style	Estimated Weight	Shipping Dimensions
6477-KD	Knock Down	51 lbs	44″L X 29″W X 5″H
6477	Assembled	50 lbs	48″L X 40″W X 33″H

Cactus Mat Rubber Cutting Boards are A CUT ABOVE

Tested & approved by Cactus Mat and used in Champion Kitchens worldwide!

#### CUTTING BOARDS

TYPE 501, 502, 503 RUBBER-CUT

RESTAURANT GRADE QUALITY BAKERIES SANDWICH STATIONS STEAM TABLES PREP AREAS

CUTTING BOARDS TYPE 501P, 502P, 503P

PLASTI-CUT

## **CUTTING BOARDS – Rubber**

- All rubber cutting board
- Soft food grade rubber
- Texture provides flexibility
- Won't absorb liquids or odors
- Grease proof
- Tan high density Nontoxic

- Preserves knife edge longer
- Can be resurfaced by sanding
- Reversible
- Dishwasher safe
- Lasts longer than wood or plastic
- Warp resistant

## **CUTTING BOARDS – Polyethylene**

- White High Density Thermoplastic
- Warp Resistant

- Textured to Reduce Knife Slippage
- Non Toxic and Non Absorbent

SIZE	Туре	Estimated Wt	Туре	Estimated Weight
12" x 18" x 1/2"	501P	4 lbs	501	6 lbs
15" x 20" x 1/2"	501P	6 lbs	501	8 lbs
18" x 24" x 1/2"	501P	8 lbs	501	12 lbs
48" x 96" x 1/2" (plastic only)	501P	79 lbs	N/A	—
Custom Sizes 1/2"	501P	2.5 lbs / sq ft	501	3.2 lbs / sq ft
12" x 18" x 3/4"	502P	6 lbs	502	8 lbs
15" x 20" x 3/4"	502P	8 lbs	502	11 lbs
18" x 24" x 3/4"	502P	12 lbs	502	17 lbs
48" x 96" x 3/4" (plastic only)	502P	119 lbs	N/A	
Custom Sizes 3/4"	502P	3.8 lbs / sq ft	502	4.7 lbs / sq ft
12" x 18" x 1"	503P	8 lbs	503	11 lbs
15″ x 20″ x 1″	503P	10 lbs	503	15 lbs
18″ x 24″ x 1″	503P	15 lbs	503	22 lbs
48" x 96" x 1" (plastic only)	503P	158 lbs	N/A	
Custom Sizes 1"	503P	5.0 lbs / sq ft	503	6.3 lbs / sq ft




#### **2553 FLEX-TILE** – Heavy Duty "Snap-Together" Liner Tile

- Durable PVC Vinyl
- Reduces Noise
- Easily Cut to Size
- Tiles "Snap-Together" to Accommodate Any Area
- Excellent Drainage and Air Circulation
- Textured Surface to Reduce Slippage

#### 2553 FLEX-TILE: 9/16" thick

Size	Estimated Weight	
12" x 12"	1 lbs	



## SHELF & CASE LINER TYPE 110 CASE LINER TYPE 220 CASE LINER

**SHELF & CASE** 

LINER

**TYPE 2553** 

**FLEX-TILE** 

GLASSWARE

**BENCH TOPS** 

**COMPARTMENTS** 

**STORE ROOMS** 

DRAWERS

DRYING

**SHELVES** 

#### 110/220 CASE LINER – Reduces Slippage in Display Cases

- Non-Slip Weave-Bubble Pattern
- Prevents Slipping on Trays

- Mildew Resistant
- Available In Light & Heavy Duty Versions
- ✤ Washable
- Easily Cut to Size
- Pvc Coated Polyester Scrim

#### CASE LINER

Туре	Style	Size	Estimated Weight
110	Light Duty6 oz / sq yd	36″ x 60 ft	9 lbs
220	Heavy Duty 12 oz / sq yd	36″ x 60 ft	15 lbs

CASE LINER TYPE 220 CASE LINER DRAWER LINER DELI CASES

MEAT CASES PRODUCE SHELVES

#### **DISPLAY CASES**



## HOT WATER HOSE TYPE 724547 TEMPRA FLEX 3/4" HOSE TYPE 724311 TEMPRA FLEX 5/8" HOSE

#### **TEMPRA-FLEX** HOT WATER HOSES

#### **HEAVY DUTY**

- ✤ 3/4" Inside Diameter
- 200°f Hot Water Rating
- Color: Red

- **REGULAR DUTY**
- ✤ 5/8" Inside Diameter
- 200°f Hot Water Rating
- Color: Red

	TEMPR	A-FLEX HOSES	
Model	Style	Size	Estimated Weight
724547	Heavy Duty	3/4" x 50 ft	12 lbs
724311	<b>Regular Duty</b>	5/8″ x 50 ft	12 lbs
724546	Standard Duty	3/4" x 25 ft	8 lbs

HOSE NOZZLES

.5 lbs

.5 lbs

Estimated Weight





Solid Heavy Brass for Rugged Performance

Model

572-NOZ

8155

- Double O-Ring
- Positive Shut-Off



Fine Mist to Full Stream

WIST TIP

stol Nozzle

Precision Machined

Solid Brass
Coupling
Commercial
Grade.

NOZZLE TYPE 8155 NOZZLE TYPE 572-NOZ STANDARD

Reliable Premiere Brass.



## **ACCESSORIES**

TYPE 307 WONDER-GRIP **TYPE 305 STAY-PUT BACKING TYPE 200 DOUBLE FACE TAPE** TYPE 300/301 HOOK & LOOP

#### WONDER-GRIP – stabilizes mats over carpeted surfaces

- Loose Lay Under Vinyl Backed Mat
- High Tech Adhesive won't Transfer to Carpet

S

Helps Prevent Movement and Creeping

Easily Cuts to Size

307 WONDER-GRIP – No Slip Anti-Skid Backing Model Size **Estimated Weight** 307R-6 72" x 100 ft 30 lbs 24" wide 307F-2 .10 lbs Lf 36" wide .15 lbs Lf 307F-3 307F-4 48" wide .20 lbs Lf 72" wide .30 lbs Lf 307F-6

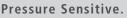
STAY-PUT BACKING – permanently installed n	movement reducer
--	------------------

Holds any of our vinyl-backed mats in place on most indoor surfaces including wood, marble, tile and vinyl floors.

305 STAY-PUT BAC	KING
Weight	
.1 sq. ft	

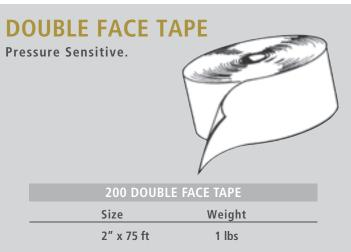
Note: Stay-Put backing is applied with special adhesives which may cause discoloration or staining on some floor surfaces. To order: When ordering a new mat, specify that you need STAY-PUT BACKING applied.

**HOOK & LOOP TAPE** 





300	HOOK & LOOP TAPE	
Style	Size	Weight
300H Hook	1″ x 150 ft	2.4 lbs
301L Loop	1″ x 150 ft	2.4 lbs



## CARE, REPLACEMENT & WARRANTY INFORMATION

#### **SALES TOOLS**

FULL LINE CATALOG:	May now be viewed via 1) Hard Copy, 2) On Line at www.cactusmat.com
INDIVIDUAL SALES SHEETS:	Available on key products and may be imprinted for promotional purposes.
SAMPLE RINGS:	Complete line or customized for your specific marketing project.

#### KITCHEN/INDUSTRIAL MATS: REPLACEMENT WARRANTY

Products designated as "grease proof" or "grease resistant" should be selected according to anticipated exposure to kitchen and industrial greases and oils. We never recommend any GENERAL PURPOSE black mats for use in any grease application. GREASE RE-SISTANT mats are designed for limited exposure to oils, while GREASE PROOF mats are the best choice for durability when exposure to grease and oil is heaviest. Any mat not properly maintained or used improperly will not yield the service life desired.

Replacement Warranty for Kitchen/Industrial mats: Cactus Mat's warranty is prorated and limited to the remaining warranty period from date of purchase. At the factory's discretion, replacement or credit will be extended equal to the prorated remaining period of coverage.

Note: Improper application, maintenance, handling, cutting, folding, exposure to chemicals\* or solvents\* or cleaning in dishwashers will shorten the usable life of the product, and will not be covered under this replacement warranty. Warranty claims must be preauthorized by factory for return and shipped freight prepaid for inspection and evaluation.

\* please consult with factory for specific information prior to making purchase.

#### **CUTTING BOARDS: CARE AND CLEANING of PLASTIC AND RUBBER BOARDS**

Wash boards using all purpose detergent and warm water, then wipe with sanitizer diluted with water. **DO NOT** – use dishwasher, use bleach or chlorine at full strength, use cleavers and axes, expose to high heat, or stand boards larger than 18" x 24" on edge. Allow a minimum of 1" space between heated surface and board.

Recommended support of "shelf" type boards:

 $\frac{1}{2}$ " thick boards – support every 6",  $\frac{3}{4}$ " boards every 12", and 1" boards every 18".

#### **GENERAL RECOMMENDED CARE for products found in this catalog:**

	How to clean	<u>Cleaner</u>	<u>Frequency</u>	<u>Drying</u>
CARPET MATS –	Vacuum, Hose/Shampoo Carpet extractor	Water based detergent or shampoo	As needed	Allow to fully dry before use
VINYL MATS –	Sweep, damp mop	Mild detergent and warm water.	As needed	Allow to fully dry before use

#### **KITCHEN MATS: CARE & CLEANING INSTRUCTIONS**

Grease Resistant or Grease Proof matting subjected to grease and oil must be cleaned, both sides, on a regular basis (daily for busy commercial use), with **warm water**, a deck brush, and a mild detergent absent of bleach, chlorine or butyl.

For maximum performance, mats should be cleaned daily using a mild detergent, warm water and a deck brush to remove all grease. Mats not cared for properly (grease cleaned off daily), or use of mats not designed for greasy areas, may not provide the service you require and will not be covered by any warranty.

#### Any mat that is worn, damaged, or presents a tripping hazard should be removed from service immediately.

**DO NOT:** Fold Mats, use bleach or chlorine solutions, or wash in dishwasher. Do not use a degreaser. Do not steam clean (power wash) more than once per week. Do not place mats on floors treated with no rinse enzyme cleaner.

**STAINING:** Some vinyl floors may not be compatible with rubber mats and staining may occur. Buyer assumes responsibility should staining result.

Note: The above are general guidelines. Some of our products come with specific care and maintenance instructions which should be followed for maximum product life and service.

## CACTUS MAT TERMS AND CONDITIONS

## CACTUS MAT MFG. CO.

#### **CORPORATE OFFICE/MAIN PLANT**

930 West Tenth Street Azusa, CA 91702 EFFECTIVE: March 2022 Supersedes Catalog 75, April 2015

> Phone: (626) 969-0444 Toll Free: (877) 827-3416

Web Site: www.cactusmat.com e-mail: cactuskid@cactusmat.com

#### Terms & Conditions

- 1. TERMS: Net 30 days. We accept the following credit cards: MasterCard, VISA with a 3% processing fee.
- 2. FOB: All shipments are FOB shipping point; Azusa, CA. (or as designated)
- 3. FREIGHT: Collect or 3rd Party, please specify carrier and any special handling requirements\* on PO. FedEx or UPS shipments will be made on a Prepay & Add basis, unless consignee billing is requested. We are not responsible for carrier accessorial charges, e.g. notify, redelivery, delays, sort & segregate, special services, etc. \*Shipments to schools, remote locations, government installations, residential, lift gates, etc are not included in prepaid freight.
- 4. MINIMUM ORDER: \$50.00. Orders less than \$50.00 will be processed with the addition of a \$20.00 (net) charge.
- RETURNED GOODS: Please request RGA (Return Goods Authorization) within 60 days of purchase. Unauthorized returns will not be accepted. Authorized returns are subject to a 30% Restocking Fee, with a minimum charge of \$20.00.
   Special orders or custom cut material is not returnable.
- 6. DROP SHIPMENTS: We are pleased to process Drop Shipments for our dealers at no extra cost, (applicable freight charges not included).
- 7. DAMAGE or SHORTAGES: Title to goods changes to the consignee at time of pick-up by carrier. Please file claim for loss or damage with the delivering carrier. Always annotate damage/shortage on delivery receipt.
- 8. FRACTIONAL INCH DIMENSIONS: For pricing purposes, fractional inches will be rounded up to the next full foot increment. (except cutting boards, which will be rounded to the next full inch).
- 9. TOLERANCES, WEIGHTS & COLORS: Dimensions, weights and color representations are approximations only. Dye lots change, and no color match guarantee is implied on any order.
- 10. WARRANTY: All merchandise is warranted for a period of one year or as otherwise indicated against manufacturing defects (not a wear guarantee). Claims are subject to our inspection and approval, and must be supported by proof of purchase. Our liability, at the discretion of Cactus Mat, is limited to replacement, credit or repair of defective material on a PRORATED BASIS. Any stated warranty covers manufacturer's defects only, not wear. Misuse, improper application, improper care and maintenance will void the warranty.
- 11. PRODUCT SELECTION AND USE: The dealer and or consumer is responsible for determining that the product purchased is proper for the intended application.
- 12. STAINING: Interaction of physical properties of mats and floors may occasionally cause staining or discoloration of the floor. This is not an indication that the floor mat is defective, nor can a potential problem be determined in advance. Buyer assumes all responsibility should staining occur.
- 13. GLUING MATS TO FLOOR: Unless otherwise indicated, mats should NOT be glued down. Expansion and/or contraction could cause buckling and create a safety hazard.
- 14. PRICES and SPECIFICATIONS subject to change without notice.

**WARNING:** ANY MAT THAT BECOMES DAMAGED, DOES NOT LIE FLAT OR IS WORN ENOUGH TO PRESENT A HAZARD, SHOULD BE REMOVED IMMEDIATELY. BUYER HAS THE RESPONSIBILITY TO DETERMINE THE SUITABILITY OF THE PRODUCT AND ASSUMES ANY LIABILITY IN CONNECTION WITH SUCH USE.



www.cactusmat.com 930 West Tenth St. Azusa, CA 91702 • Toll Free: (877) 827-3416